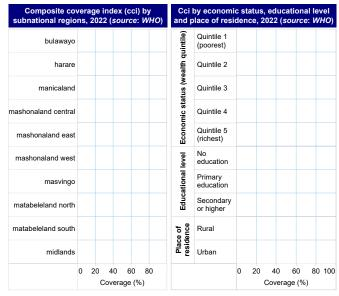
RMNCAH EQUITY PROFILE | 2022

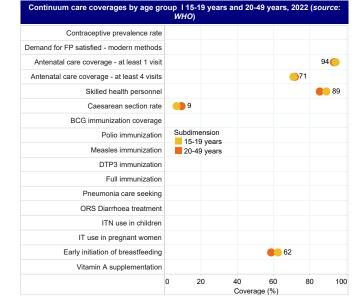
Zimbabwe

RMNCAH KEY INTERVENTION COVERAGES

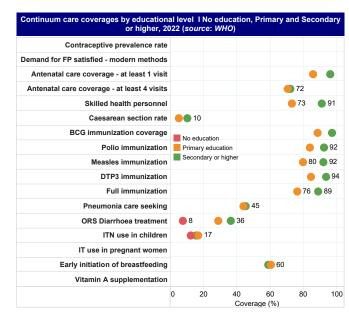
Immunization, early child		ses and n ce: <i>WHO</i>)		verages by se	ex, 2022
BCG immunization coverage					93 🇌
Polio immunization					🛉 89
Measles immunization					🇌 89
DTP3 immunization					🋉 91
Full immunization					1 86
Pneumonia care seeking		Ť	33 🛉	53	
ORS Diarrhoea treatment		††	34		
ITN use in children	Ŵ	16			
Early initiation of breastfeeding					
Vitamin A supplementation					
	0 2	0	40 Coverage (30 100



Contraceptive prevalence rate							
Demand for FP satisfied - modern methods							
Antenatal care coverage - at least 1 visit						9:	2 🗾
Antenatal care coverage - at least 4 visits						73	
Skilled health personnel						• 8	32 🔴
Caesarean section rate	6 🛑 1	5					
BCG immunization coverage						g	13 🔴
Polio immunization	Rura						
Measles immunization	Urba	an					
DTP3 immunization							••
Full immunization						•	• 9
Pneumonia care seeking			•	41 🔵 5	3		
ORS Diarrhoea treatment			35				
ITN use in children		17					
IT use in pregnant women							
Early initiation of breastfeeding				6 51	63		
Vitamin A supplementation							
	0 2	0	40	6	60	80	



Continuum care coverages by economi and Q5, 2022			h quintil	e Q1, Q2	, Q3, Q4
Contraceptive prevalence rate					
Demand for FP satisfied - modern methods					
Antenatal care coverage - at least 1 visit					
Antenatal care coverage - at least 4 visits					74
Skilled health personnel				•	73
Caesarean section rate		20			
BCG immunization coverage	Quint	ile 1 (poore	est)		91 🌒
Polio immunization	Quint	ile 3			
Measles immunization	Quint Quint	ile 4 ile 5 (riche:	st)		
DTP3 immunization			,		• • •
Full immunization					•••
Pneumonia care seeking					
ORS Diarrhoea treatment			36		
IT use in pregnant women					
Early initiation of breastfeeding			6	65	
Vitamin A supplementation					
	0 2		40 Soverage	60 (%)	80 100







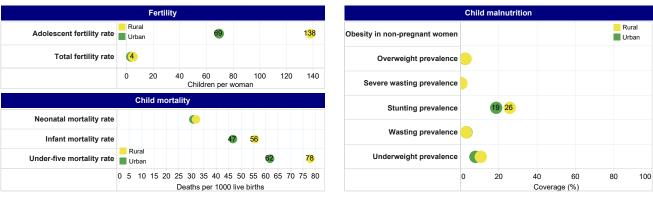
aho.afro.who.int

RMNCAH OUTCOMES

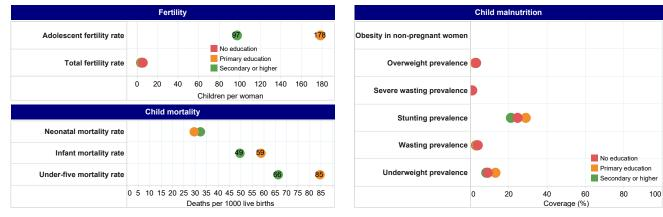
Inequity in child mortality, and in obesity in non-pregnant women, by age group, 2022 (source: WHO)

		C	hild n	nortal	ity									Ob	esity in r	non- pr	egnant	wome	n			
Neonatal mortality rate		30 4 0																				
Infant mortality rate						51	63)					Obesity in non-pregnant women									
Under-five mortality rate		19 yea 49 yea						71	80)												
	0	2	20		40 hs ne	r 1000	60 live bir	ths	80		100			0	2	20	40 Cc	overage	60 (%)	8	0	100
	Ch	nild m	Ine ortalit				mort	ality,	and	in ch	ild m	aln	utrition, by sex, 2022	(s		WHO) d maln		1				
Neonatal mortality rat	e			27	36								Overweight prevalence	e 🌗								
	•												Severe wasting prevalence	e 🕽								
Infant mortality rat	е						48	57					Stunting prevalence	е		20 27						
		emale									-		Wasting prevalence	e 🌔							Fema	ale
Under-five mortality rat	e 🔳 M	lale							68	B (8		Underweight prevalence	е							Male	
	05	10 1	5 20			40 4 er 1000		55 60 irths	65	70 75	80			0		20	40 C	overage	60 (%)	٤	80	100

Inequity in fertility, child mortality, and in child malnutrition, by place of residence, 2022 (source: WHO)







Inequity in fertility, in child mortality, and in child malnutrition, by economic status, 2022 (source: WHO)





HEALTH FOR ALL

