# Round 4 tracking continuity of essential health services during the COVID-19 pandemic for:

#### **Table of contents**

	Page Number
Overview and background	1
Summary	2
Disruptions across service delivery settings and platforms	2
Disruptions to tracer services	3
Service backlog trends	5
Supply chain disruptions	5
Intentional modifications to service delivery and essential public health functions	5
Mitigation strategies and recovery measures	6
Policies, planning and investments	7
Delivery of essential COVID-19 tools	10
Priority needs and technical assistance requirements from WHO	10
In-depth profile: Sexual, reproductive, maternal, newborn, child, and adolescent health	11
In-depth profile: Nutrition services	14
In-depth profile: Care for older people	14
In-depth profile: Immunization	15
In-depth profile: Neglected tropical diseases	16
In-depth profile: Noncommunicable diseases	18
In-depth profile: Mental, neurological, and substance use disorders	19
Key informant details	21

World Health Organization

Key informant details

### **Overview**

This profile presents findings from the WHO pulse survey on continuity of essential health services during the COVID-19 pandemic.

### Background

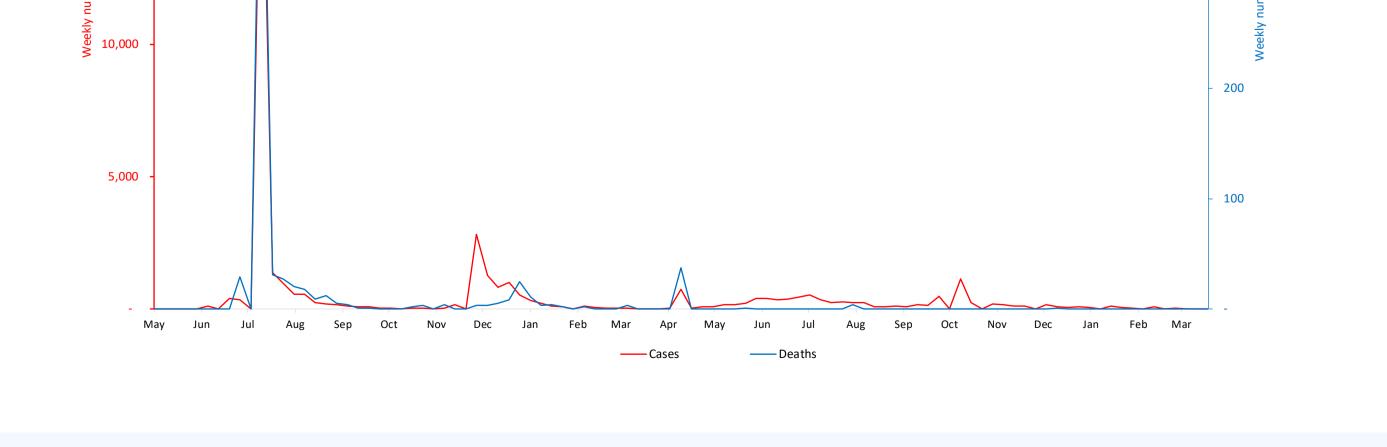
Region	Population	Income Group	GDP (USD per capita)	Life Expectancy (years)	Population 60 and over (%)
AFR	59,734,218	Lower middle income	\$1,099.3	67.3	4.2%

### **Survey participation**

Round 1 surveys	Submission Date	Round 3 survey sections	Submission Date	Round 4 survey sections	Submission Date
Essential Health Services	20-May-20	Cross-cutting ontinuity of essential health services module	31-Dec-21	Cross-cutting ontinuity of essential health services module	7-Nov-22
Noncommunicable diseases	20-May-20	Sexual, reproductive, maternal, newborn, child and adolescent health	19-Nov-21	Sexual, reproductive, maternal, newborn, child and adolescent health	Did not participate
Mental, neurological, and substance use disorders	Did not participate	Nutrition	22-Nov-21	Nutrition	Did not participate
		Immunization	19-Nov-21	Immunization	7-Nov-22
Round 2 survey sections		Human immunodeficiency virus and hepatitis	22-Nov-21	Human immunodeficiency virus and hepatitis	31-Jan-23
Cross-cutting ontinuity of essential health services module	Did not participate	Tuberculosis	22-Nov-21	Tuberculosis	16-Jan-23
Reproductive, maternal, newborn, child and adolescent health and nutrition	Did not participate	Malaria	22-Nov-21	Malaria	31-Jan-23
Immunization	Did not participate	Neglected tropical diseases	23-Nov-21	Neglected tropical diseases	Did not participate
Human immunodeficiency virus and hepatitis	Did not participate	Mental health, neurology and substance use disorders	22-Nov-21	Mental health, neurology and substance use disorders	Did not participate
Tuberculosis	Did not participate	Care for older people	22-Nov-21	Noncommunicable diseases	Did not participate
Malaria	Did not participate			Care for older people	7-Nov-22
Neglected tropical diseases	Did not participate			Future acute respiratory pandemic preparedness	2-Feb-23
Noncommunicable diseases	Did not participate				
Mental, neurological, and substance use disorders	Did not participate				

#### Weekly number of new COVID-19 cases and deaths

Deaths	Cases		hs	mber of new COVID-19 cases and deaths	Weekly number
547	20,432	Peak	600		25,000
2021-08-01	2021-08-01	Peak date	- 500		20,000 -
0	0	Latest	- 400		
0%	0%	Proportion	ber of new deaths		ses 15,000 -
					un u



#### Summary of disruptions **United Republic of Tanzania** Round 4 **Regional comparison** Round 1 Round 2 Round 3 Trend over four rounds (Round 4) (Nov 2022-Jan 2023) (Jan-March 2021) (May-Sept 2020) (Nov-Dec 2021) Percentage of essential **26%** 26% No response 9% **18%** health services disrupted Number of essential health 6 out of 23 No response 4 out of 44 services 6 out of 33 services services disrupted services

**Global comparison** 

(Round 4)

Average % of services disrupted

23%

#### Denominator excludes services that were not reported on and services for which Not applicable and Do not know responses were submitted

Level of service disruption by service group	Round 1 (May-Sept 2020)	<b>Round 2</b> (Jan-March 2021)	<b>Round 3</b> (Nov-Dec 2021)	<b>Round 4</b> (Nov 2022-Jan 2023)
Primary care	Not applicable	Not applicable	No services disrupted	No services disrupted
Emergency, critical, and operative care	No services disrupted	Not applicable	No services disrupted	No services disrupted
Rehabilitative and palliative services	No services disrupted	Not applicable	No services disrupted	No services disrupted
Community care	Not included in round 1	Not included in round 2	Not applicable	No services disrupted
Hospital inpatient services	Not included in round 1	Not included in round 2	Not applicable	No services disrupted
Appointments with specialists	Not included in round 1	Not included in round 2	Not applicable	No services disrupted
Sexual, reproductive, maternal, newborn, child and adolescent health	No services disrupted	Not applicable	No services disrupted	Not applicable
Nutrition	No services disrupted	Not applicable	No services disrupted	Not applicable
Immunization	No services disrupted	Not applicable	No services disrupted	All services disrupted
Communicable disease	No services disrupted	Not applicable	Some services disrupted	No services disrupted
Neglected tropical diseases	Not applicable	Not applicable	Some services disrupted	Not applicable
Mental, neurological, and substance use (MNS) disorders	Not applicable	Not applicable	No services disrupted	Not applicable
Noncommunicable diseases	All services disrupted	Not applicable	Not included in round 3	Not applicable
Care for older people	Not included in round 1	Not included in round 2	No services disrupted	All services disrupted

### Disruptions across service delivery settings and platforms

	Round 1 (May-Sept 2020)	Round 2 (Jan-March 2021)	<b>Round 3</b> (Nov-Dec 2021)	<b>Round 4</b> (Nov 2022-Jan 2023)	Regional comparison (Round 4)	Global comparison (Round 4)
Primary care	Not included in round 1	Not applicable	No services disrupted	No services disrupted	More than 50%	26 - 50% 5 - 25%
					%	of countries
Routine scheduled visits	Not included in round 1	No response	Less than 5% (including 0%)	Less than 5% (including 0%)	29%	23%





#### Disruptions across service delivery settings and platforms (continued) Round 4 **Regional comparison** Round 1 Round 2 Round 3 (Nov 2022-Jan 2023) (May-Sept 2020) (Jan-March 2021) (Round 4) (Nov-Dec 2021) **Community care** Not applicable Not included in round 1 Not included in round 2 No services disrupted More than 50%

% of countries 29% Outreach services Not included in round 1 Less than 5% (including 0%) 22% Not included in round 2 Do not know Health post and home 20% 20% Less than 5% (including 0%) visits by community Not included in round 1 Not included in round 2 Do not know health workers **Global comparison** Round 4 **Regional comparison** Round 1 Round 2 Round 3 (May-Sept 2020) (Nov-Dec 2021) (Round 4) (Jan-March 2021) (Nov 2022-Jan 2023) (Round 4) Other % of countries Hospital inpatient Not included in round 1 Not included in round 2 Do not know Less than 5% (including 0%) 18% 18% services Appointments with 28% 32% Less than 5% (including 0%) Not included in round 1 Not included in round 2 Do not know specialists

**Global comparison** 

(Round 4)

26 - 50%

5 - 25%

Traditional and/or complementary medicine	Not included in round 1	Not included in round 2	Not included in round 3	Do not know	16%	15%
<b>Disruptions to tracer services</b>	Round 1 (May-Sept 2020)	Round 2 (Jan-March 2021)	<b>Round 3</b> (Nov-Dec 2021)	<b>Round 4</b> (Nov 2022-Jan 2023)		
Sexual, reproductive, maternal, newborn, child and adolescent health	No services disrupted	Not applicable	No services disrupted	Not applicable	More than 50%	26 - 50% 5 - 25%
Family planning and contraception	Less than 5% (including 0%)	No response	Less than 5% (including 0%)	No response	30%	% of countries
Safe abortion	Not included in round 1	Not included in round 2	Not applicable	No response	16%	15%
Post-abortion care services	Not included in round 1	Not included in round 2	Less than 5% (including 0%)	No response	28%	24%
Fertility care/infertility services	Not included in round 1	Not included in round 2	Not applicable	No response	22%	23%
Identification and care for intimate partner violence	Not included in round 1	Not included in round 2	Less than 5% (including 0%)	No response	33%	20%
Response to sexual violence (post-rape care)	Not included in round 1	Not included in round 2	Less than 5% (including 0%)	No response	23%	13%
Antenatal care	Less than 5% (including 0%)	No response	Less than 5% (including 0%)	No response	31%	23%
Facility-based births	Less than 5% (including 0%)	No response	Less than 5% (including 0%)	No response	24%	18%
Postnatal care for women and newborns	Not included in round 1	No response	Less than 5% (including 0%)	No response	31%	21%
Neonatal intensive care unit (NICU) services	Not included in round 1	Not included in round 2	Less than 5% (including 0%)	No response	24%	14%
Sick child services	Less than 5% (including 0%)	No response	Less than 5% (including 0%)	No response	31%	21%
Well-child visits	Not included in round 1	Not included in round 2	Less than 5% (including 0%)	No response	30%	24%
Adolescent and youth friendly services	Not included in round 1	Not included in round 2	Less than 5% (including 0%)	No response	32%	26%
Nutrition	No services disrupted	Not applicable	No services disrupted	Not applicable	More than 50%	26 - 50% 5 - 25% % of countries
Counselling on infant and young-child feeding	Not included in round 1	Not included in round 2	Less than 5% (including 0%)	No response	45%	31%
Screening for and/or management of moderate and severe wasting	Less than 5% (including 0%)	No response	Less than 5% (including 0%)	No response	44%	28%
Distribution of high-dose vitamin A supplementation	Not included in round 1	Not included in round 2	Less than 5% (including 0%)	No response	39%	29%
Growth monitoring and promotion	Not included in round 1	Not included in round 2	Not included in round 3	No response	53%	34%
Care for older people	Not applicable	Not applicable	No services disrupted	All services disrupted	More than 50%	26 - 50% 5 - 25%
Health and social care services in long-term care						% of countries
facilities	Not included in round 1	Not included in round 2	Not applicable	5-25%	31%	22%
Health and social care services in the community	Not included in round 1	Not included in round 2	Not applicable	5-25%	43%	36%
Provision of integrated health and social care services	Not included in round 1	Not included in round 2	Less than 5% (including 0%)	5-25%	42%	31%
Screening and assessment of physical and mental capacities	Not included in round 1	Not included in round 2	Less than 5% (including 0%)	5-25%	43%	37%
Immunization	No services disrupted	Not applicable	No services disrupted	All services disrupted	More than 50%	26 - 50% 5 - 25%
						% of countries
Routine facility-based immunization services	Less than 5% (including 0%)	No response	Less than 5% (including 0%)	5-25%	29%	28%
Routine outreach immunization services	Less than 5% (including 0%)	No response	Less than 5% (including 0%)	<b>26-50%</b>	50%	35%

<b>Disruptions to tracer services</b> (continued)	<b>Round 1</b> (May-Sept 2020)	<b>Round 2</b> (Jan-March 2021)	<b>Round 3</b> (May-Oct 2021)	<b>Round 4</b> (Nov 2022-Jan 2023)	Regional comparison (Round 4)	Global comp (Round	
Communicable diseases	No services disrupted	Not applicable	Some services disrupted	No services disrupted	More than 50%	26 - 50%	5 - 25%
HIV prevention services	No response	No response	Less than 5% (including 0%)	Less than 5% (including 0%)	29%	% of countries <b>24%</b>	
HIV testing services	No response	No response	5-25%	Less than 5% (including 0%)	22%	27%	
Continuation of established ARV treatment	Less than 5% (including 0%)	No response	Less than 5% (including 0%)	Less than 5% (including 0%)	16%	8%	
Initiation of new ARV treatment	No response	No response	5-25%	Less than 5% (including 0%)	19%	12%	
Hepatitis B and C diagnosis and treatment	No response	No response	Do not know	Not included in Round 4	NA	ΝΑ	
Hepatitis B diagnosis and treatment	Not included in round 1	Not included in round 2	Not included in round 3	Less than 5% (including 0%)	12%	19%	
Hepatitis C diagnosis and cure	Not included in round 1	Not included in round 2	Not included in round 3	Less than 5% (including 0%)	14%	18%	
STI treatment services	Not included in round 1	Not included in round 2	Not included in round 3	Less than 5% (including 0%)	21%	22%	
Testing of pregnant women for syphilis	Not included in round 1	Not included in round 2	Not included in round 3	Less than 5% (including 0%)	19%	14%	
TB case detection and treatment	Less than 5% (including 0%)	No response	5-25%	Less than 5% (including 0%)	37%	37%	
Malaria diagnosis and treatment	Less than 5% (including 0%)	No response	Less than 5% (including 0%)	Less than 5% (including 0%)	17%	22%	
Malaria tests performed by health worker	Not included in round 1	Not included in round 2	Not included in round 3	Less than 5% (including 0%)	14%	22%	
Campaigns for distribution of insecticide treated nets (ITN)	Less than 5% (including 0%)	No response	Less than 5% (including 0%)	Less than 5% (including 0%)	21%	33%	
Malaria prevention campaigns: indoor residual spraying (IRS)	Less than 5% (including 0%)	No response	Less than 5% (including 0%)	Less than 5% (including 0%)	5%	20%	
Malaria prevention campaigns: seasonal malaria chemoprevention (SMC)	Not applicable	No response	Not applicable	Not applicable	0%	0%	
Malaria surveillance	Not included in round 1	Not included in round 2	Less than 5% (including 0%)	Less than 5% (including 0%)	7%	13%	
Neglected tropical diseases							
Reglected tropical diseases	Not applicable	Not applicable	Some services disrupted	Not applicable	More than 50%	26 - 50% % of countries	5 - 25%
Diagnosis, treatment and care for NTDs	Not included in round 1	No response	Do not know	No response	29%	28%	
Large scale preventive chemotherapy campaigns for NTDs	Not included in round 1	No response	5-25%	No response	29%	35%	
Community awareness and health education campaigns for NTDs	Not included in round 1	No response	Less than 5% (including 0%)	No response	26%	33%	
Support for self-care, rehabilitation and psychosocial services for patients with chronic	Not included in round 1	No response	Less than 5% (including 0%)	No response	18%	21%	
NTDs Prescriptions for NTD medicines	Not included in round 1	No response	Less than 5% (including 0%)	No response	26%	18%	
•							
Surgical procedures for NTDs	Not included in round 1	No response	Less than 5% (including 0%)	No response	21%	19%	
Noncommunicable diseases	All services disrupted	Not applicable	Not applicable	Not applicable	More than 50%	26 - 50%	5 - 25%
Hypertension management	5-50%	No response	Not included in round 3	No response	31%	% of countries	5
Cardiovascular emergencies	5-50%	No response	Not included in round 3	No response	30%	21%	
Diabetes and Diabetic Complications	5-50%	No response	Not included in round 3	No response	31%	26%	
Management Cancer screening	Not included in round 1	No response	Do not know	No response	33%	32%	
Cancer treatment	5-50%	No response	Do not know	No response	30%	24%	
Asthma services	5-50%	No response	Not included in round 3	No response	34%	25%	
Urgent dental care	5-50%	No response	Not included in round 3	No response	40%	26%	
Mental, neurological, and substance use (MNS) disorders	Not applicable	Not applicable	No services disrupted	Not applicable	More than 50%	26 - 50%	5 - 25%
					C	% of countries	
Management of emergency of MNS manifestations	No response	No response	Do not know	No response	17%	9%	
Psychotherapy/counselling/psychosocial interventions for MNS disorders	No response	No response	Less than 5% (including 0%)	No response	13%	14%	
Availability of psychotropic medicines for management of MNS disorders	No response	No response	Less than 5% (including 0%)	No response	18%	17%	
Services for children and adolescents with mental health conditions or disabilities	No response	No response	Less than 5% (including 0%)	No response	0%	12%	
Services for older adults with mental health conditions or disabilities, including dementia	No response	No response	Less than 5% (including 0%)	No response	5%	13%	
Neuroimaging and neurophysiology	Not included in round 1	No response	Less than 5% (including 0%)	No response	0%	9%	
School mental health programme	No response	No response	Not applicable	No response	16%	15%	
Inclusive schooling for children with special needs	Not included in round 1	Not included in round 2	Not applicable	No response	6%	8%	
Suicide prevention programme	No response	No response	Not applicable	No response	6%	13%	
Substance use prevention and management programs	No response	No response	No response	No response	8%	11%	
Alcohol prevention and management programs	No response	Not included in round 2	Not applicable	No response	11%	13%	
Critical harm reduction services	No response	No response	Not applicable	No response	0%	9%	

Service backlog trends:	Round 1 (May-Sept 2020)	Round 2 (Jan-March 2021)	<b>Round 3</b> (Nov-Dec 2021)	<b>Round 4</b> (Nov 2022-Jan 2023)	Regional comp (Round 4		Global com (Round	-
					%	of countries with increas	sed backlogs	
Elective surgeries and procedures	Not included in round 1	No response	Not applicable	Increased	<b>60%</b>	4	7%	
Appointments with specialists (outpatient)	Not included in round 1	Not included in round 2	Do not know	Do not know	<b>60%</b>	5	<b>0%</b>	
Screening, diagnosis and treatment of cancers	Not included in round 1	Not included in round 2	Do not know	Increased	57%	4	8%	
Screening, diagnosis and treatment of NCDs	Not included in round 1	Not included in round 2	Do not know	Increased	<b>68%</b>	6	<b>2%</b>	
Rehabilitation services	Not included in round 1	Not included in round 2	Do not know	Do not know	55%	5	<b>2%</b>	
					% of countries v	with disruption to in-cou	ntry supply chair	ו sys
Supply chain disruptions:	Not included in round 1	No response	Νο	Νο	34%	2	<b>.4%</b>	
Vaccines	Not included in round 1	Not included in round 2	Not included in round 3	No response	<b>70%</b>	5	<b>7%</b>	
Medicines (excluding oxygen)	Not included in round 1	Not included in round 2	Not included in round 3	No response	<b>64%</b>	7	7%	
Medical oxygen	Not included in round 1	Not included in round 2	Not included in round 3	No response	45%	4	8%	

Laboratory supplies	Not included in round 1	Not included in round 2	Not included in round 3	No response	<b>70%</b>	<b>75%</b>
Medical supplies	Not included in round 1	Not included in round 2	Not included in round 3	No response	<b>82%</b>	82%
Medical imaging accessories	Not included in round 1	Not included in round 2	Not included in round 3	No response	<b>45%</b>	<b>44%</b>
Personal protective equipment	Not included in round 1	Not included in round 2	Not included in round 3	No response	27%	27%
Disinfectant and hygiene supplies	Not included in round 1	Not included in round 2	Not included in round 3	No response	36%	<b>29%</b>

# Intentional modifications to service delivery and essential public health functions

### Strategic changes to service delivery platform access

	Round 1 (May-Sept 2020)	Round 2 (Jan-March 2021)	<b>Round 3</b> (Nov-Dec 2021)	<b>Round 4</b> (Nov 2022-Jan 2023)	Regional comparison (Round 4)	Global comparison (Round 4)
					Suspended	Limited
					% of	countries
Primary care services	Not included in round 1	Not included in round 2	Functioning as normal	Functioning as normal	11%	7%
Outpatient services	Functioning as normal	No response	Functioning as normal	Functioning as normal	16%	11%
Inpatient services	Functioning as normal	No response	Functioning as normal	Functioning as normal	14%	10%
Emergency unit services	Functioning as normal	No response	Functioning as normal	Functioning as normal	5%	4%
Prehospital emergency care services	Functioning as normal	No response	Functioning as normal	Functioning as normal	22%	11%
Community-based care	Functioning as normal	No response	Functioning as normal	Functioning as normal	22%	16%
Mobile clinics	Functioning as normal	No response	Functioning as normal	Functioning as normal	24%	20%

### Strategic changes to essential public health functions and activities

	Round 1 (May-Sept 2020)	Round 2 (Jan-March 2021)	<b>Round 3</b> (Nov-Dec 2021)	<b>Round 4</b> (Nov 2022-Jan 2023)	Regional comparison (Round 4)	Global comparison (Round 4)
					Suspended	Limited
					%	of countries
Population-based activities for health protection	Not included in round 1	No response	Limited	Functioning as normal	29%	15%
Health promotion population-based activities	Not included in round 1	No response	Functioning as normal	Functioning as normal	11%	11%
Disease prevention population-based activities	Not included in round 1	No response	Functioning as normal	Functioning as normal	17%	13%
Surveillance and response	Not included in round 1	No response	Functioning as normal	Functioning as normal	19%	10%
Emergency preparedness and response	Not included in round 1	No response	Functioning as normal	Functioning as normal	16%	12%
Communications and social mobilization activities for health	Not included in round 1	No response	Functioning as normal	Functioning as normal	20%	12%
Public health research	Not included in round 1	No response	Functioning as normal	Functioning as normal	31%	25%
	<b>Round 1</b> (May-Sept 2020)	<b>Round 2</b> (Jan-March 2021)	<b>Round 3</b> (Nov-Dec 2021)	<b>Round 4</b> (Nov 2022-Jan 2023)	% of countries who reass	igned or deployed staff at any time
Government staff responsible for EHS delivery have been reassigned/deployed to COVID-19 response	Not included in round 1	Not included in round 2	Not included in round 3	Staff were reassigned or deployed, and at least some staff are still reassigned or deployed	<b>97%</b>	98%

Mitigation strategies and recovery measures										
Service delivery modifications	Round 1 (May-Sept 2020)	Round 2 (Jan-March 2021)	<b>Round 3</b> (Nov-Dec 2021)	<b>Round 4</b> (Nov 2022-Jan 2023)	Regional compariso (Round 4)	on Global comparison (Round 4)				
					% of countries usin	g strategy (with or without integration)				
Expansion of facility hours	Not included in round 1	No response	No response	Not used	50%	52%				
Provision of home-based care where appropriate	Not included in round 1	No response	No response	Not used	71%	<b>69%</b>				
Telemedicine deployment to replace in-person consults	Not included in round 1	No response	No response	Not used	44%	66%				
Use of self-care interventions where appropriate	Not included in round 1	No response	No response	Used but not integrated into routine service delivery	74%	65%				
Catch-up campaigns for missed appointments	Not included in round 1	No response	No response	Not used	71%	53%				
Integration of several services into single visit	Not included in round 1	No response	No response	Not used	<b>44%</b>	42%				
Redirection of patients to alternate care sites/reorientation of referral pathways	No response	No response	No response	Not used	62%	58%				
Health worker capacities and training					% of countries usin	g strategy (with or without integration)				
Redistribution of health worker tasks and optimization of roles	Not applicable	No response	$\checkmark$	Used and integrated into routine service delivery	65%	<b>72%</b>				
Rapid training mechanisms and job aids for key capacities and newly distributed tasks and roles	Not included in round 1	Not included in round 2	×	Used and integrated into routine service delivery	<b>76%</b>	80%				
Recruitment of additional staff	No response	No response	×	Not used	74%	71%				
Provision of mental health care and psychosocial support to health workers	Not included in round 1	Not included in round 2	×	Not used	74%	63%				
Establishment of pathways for accelerated training and early certification of medical, nursing and other key staff	Not included in round 1	Not included in round 2	×	Not used	32%	40%				
Paid sick leave, overtime pay, and/or hazard pay	Not included in round 1	Not included in round 2	×	Not used	47%	55%				
Access to medicines and health products					% of countries usin	g strategy (with or without integration)				
Novel approaches to renewing prescriptions and dispensing medications	Not included in round 1	Not included in round 2	$\checkmark$	Used but integration into routine service delivery not known	50%	56%				
Adaption of supply chain logistics and management processes	Not applicable	No response	×	Not used	65%	71%				
Procurement of surge commodities (e.g. PPE, oxygen)	Not included in round 1	Not included in round 2	$\checkmark$	Used and integrated into routine service delivery	<b>79%</b>	75%				

### Community engagement and risk communication strategies

% of countries using strategy (with or without integration)

Community communications	Not applicable	No response	$\checkmark$	Used and integrated into routine service delivery	88%	89%
Use of proactive governmental strategies to reach vulnerable groups	Not included in round 1	No response	×	Not used	<b>44%</b>	63%

Use of existing networks or organizations (e.g. NGOs) to reach vulnerable groups	Not included in round 1	No response	×	Not used	<b>82%</b>	77%					
% of countries using strategy (with or without integration)											
Removal of user fees or provision of subsidies for fees at point of use	Not applicable	No response	No response	Not used	32%	41%					
Provision of cash transfers for vulnerable populations to access care	Not included in round 1	Not included in round 2	No response	Not used	38%	29%					
Agreements with private health facilities to deliver essential health services supported through public funds	Not included in round 1	Not included in round 2	No response	Not used	53%	48%					
Systematic use of quality improvement approaches					% of countries usi	ng strategy (with or without integration)					
Improving patient flow in health facilities	Not included in round 1	Not included in round 2	Not included in round 3	Used but not integrated into routine service delivery	62%	68%					
Improving the quality of care in essential health services delivered to patients	Not included in round 1	Not included in round 2	Not included in round 3	Used but integration into routine service delivery not known	<b>76%</b>	64%					
Providing training and supportive supervision of the workforce in quality improvement	Not included in round 1	Not included in round 2	Not included in round 3	Used and integrated into routine service delivery	85%	75%					
Application of improvement cycles to find solutions for priority issues and challenges in the delivery of clinical care	Not included in round 1	Not included in round 2	Not included in round 3	Used but integration into routine service delivery not known	<b>47%</b>	48%					

Policies, planning and investments										
Policies and plans	Round 1 (May-Sept 2020)	<b>Round 2</b> (Jan-March 2021)	Round 3 (Nov-Dec 2021)	<b>Round 4</b> (Nov 2022-Jan 2023)	Regional com (Round					
Government has defined EHS to be maintained during COVID-19	No / Not yet	No response	No, does not exist	Yes, developed	<b>50%</b>	<b>59%</b>				
Country developed or revised a health system recovery plan to strengthen health service resilience and preparedness for future public health emergencies	Not included in round 1	Not included in round 2	Not yet, but planning to develop	Not yet, but planning to develop	39%	44%				
Plan has been budgeted	Not included in round 1	Not included in round 2	Not included in round 3	No response	92%	<b>92%</b>				
Implementation of plan has started	Not included in round 1	Not included in round 2	Not included in round 3	No response	83%	95%				

Implentation hasn't started because:

Focus is still currently on pandemic response	Not included in round 1	Not included in round 2	Not included in round 3	No response	Sample size too small to display.	Sample size too small to display
Focus is currently on socio-economic recovery	Not included in round 1	Not included in round 2	Not included in round 3	No response	Sample size too small to display	Sample size too small to display
Limited resources	Not included in round 1	Not included in round 2	Not included in round 3	No response	Sample size too small to display	Sample size too small to display
No designated authority/platform/mechanism to coordinate implementation	Not included in round 1	Not included in round 2	Not included in round 3	No response	Sample size too small to display	Sample size too small to display
A focused review was used to inform recovery plan	Not included in round 1	Not included in round 2	Not included in round 3	No response	82%	94%
Thematic areas that have been identified as central	to ongoing recovery effort:				% of countries	responding yes
Primary Care	Not included in round 1	Not included in round 2	Not included in round 3	$\checkmark$	89%	89%
Emergency risk management including preparedness	Not included in round 1	Not included in round 2	Not included in round 3	$\checkmark$	95%	84%
Other essential public health functions	Not included in round 1	Not included in round 2	Not included in round 3	-	<b>42%</b>	<b>62%</b>
Continuity of essential health services across health programmes and conditions	Not included in round 1	Not included in round 2	Not included in round 3	$\checkmark$	89%	83%
Whole of government / multisectoral engagement	Not included in round 1	Not included in round 2	Not included in round 3	-	58%	57%
Community engagement	Not included in round 1	Not included in round 2	Not included in round 3	$\checkmark$	<b>92%</b>	75%
Vulnerable and marginalized populations	Not included in round 1	Not included in round 2	Not included in round 3	-	<b>68%</b>	65%
Quality of care	Not included in round 1	Not included in round 2	Not included in round 3	$\checkmark$	<b>76%</b>	63%
None	Not included in round 1	Not included in round 2	Not included in round 3	-	0%	2%
Country made additional government funding and investments	Round 1 (May-Sept 2020)	Round 2 (Jan-March 2021)	Round 3 (Nov-Dec 2021)	<b>Round 4</b> (Nov 2022-Jan 2023)	Regional comparison (Round 4) % of countries	Global comparison (Round 4) responding yes
To maintain EHS during COVID-19	×	No response	×	$\checkmark$	<b>76%</b>	<b>83%</b>
To cover reductions in loss of revenue	Not included in round 1	Not included in round 2	Not included in round 3	×	28%	56%
For longer-term recovery and/or health service resilience and preparedness	Not included in round 1	Not included in round 2	×	×	58%	74%
Sub-areas where investments have been made					% of countries	responding yes
New facility infrastructure	Not included in round 1	Not included in round 2	N/A	N/A	<b>78%</b>	81%
Digital health technologies and infrastructure	Not included in round 1	Not included in round 2	N/A	N/A	<b>67%</b>	<b>87%</b>
Health workforce capacity strengthening	Not included in round 1	Not included in round 2	N/A	N/A	<b>100%</b>	95%
Access to medicines, supplies and other health products	Not included in round 1	Not included in round 2	N/A	N/A	<b>89%</b>	86%
Health information systems	Not included in round 1	Not included in round 2	N/A	N/A	83%	80%

					% of c	ountries responding yes
Country received additional external funding to support health system recovery efforts from:	Round 1 (May-Sept 2020)	Round 2 (Jan-March 2021)	<b>Round 3</b> (Nov-Dec 2021)	<b>Round 4</b> (Nov 2022-Jan 2023)		
None	Not included in round 1	Not included in round 2	Not included in round 3	-	0%	15%
WHO	Not included in round 1	Not included in round 2	Not included in round 3	$\checkmark$	<b>87%</b>	78%
Other UN agencies and multilateral development banks	Not included in round 1	Not included in round 2	Not included in round 3	-	87%	75%
Bilateral development partners	Not included in round 1	Not included in round 2	Not included in round 3	$\checkmark$	87%	64%
International non-governmental organizations (not for profit)	Not included in round 1	Not included in round 2	Not included in round 3	-	61%	58%
National non-governmental organizations (not for profit)	Not included in round 1	Not included in round 2	Not included in round 3	-	37%	41%
International private organizations (for profit)	Not included in round 1	Not included in round 2	Not included in round 3	-	32%	30%
National private organizations (for profit)	Not included in round 1	Not included in round 2	Not included in round 3	-	26%	27%

% of countries responding yes

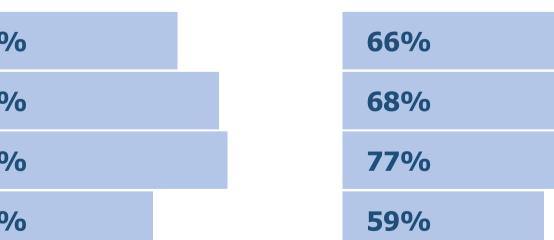
					76 OF C	ountries responding yes
There is a designated national authority with clear responsibility for coordinating health system recovery efforts within the health sector and/or across other sectors	Not included in round 1	Not included in round 2	Not included in round 3	$\checkmark$	74%	<b>78%</b>
	<b>Round 1</b> (May-Sept 2020)	<b>Round 2</b> (Jan-March 2021)	<b>Round 3</b> (Nov-Dec 2021)	<b>Round 4</b> (Nov 2022-Jan 2023)	Regional compariso (Round 4)	(Round 4)
Information tracking					% OF C	ountries responding yes
Regularly monitoring the continuity of EHS during COVID-19	Not included in round 1	No response	Yes	Yes	86%	88%
If yes, does it include monitoring mitigation or recovery strategies	Not included in round 1	No response	No	Yes	86%	82%
If yes, does it include monitoring of the long- term effects of essential health service disruptions	Not included in round 1	Not included in round 2	Yes	Yes	81%	80%
If yes, does it include monitoring of barriers to accessing essential health services	Not included in round 1	Not included in round 2	Not included in round 3	Yes	93%	85%
If yes, does it include monitoring of changes in care-seeking behaviour	Not included in round 1	Not included in round 2	Not included in round 3	Yes	93%	83%
Focused review and documentation of the current situation and the impact of the pandemic in order to inform recovery planning	Not included in round 1	Not included in round 2	Not included in round 3	Yes	<b>79%</b>	<b>76%</b>
					% of c	ountries responding yes
Existence of team dedicated to tracking and addressing the infodemic and health misinformation during COVID-19	Not included in round 1	No response	Νο	No unit, but we have staff completing these tasks	95%	90%
Collecting or collating data on comorbidities in COVID-19 patients	Not included in round 1	No response	Yes	Yes	<b>97%</b>	94%
Collecting or collating patient-level data on post-COVID-19 condition and its sequelae	Not included in round 1	Not included in round 2	Do not know	Do not know	52%	57%
Active, multi-source social listening mechanism in place to inform decision-makin	Not included in round 1	Not included in round 2	Not included in round 3	Yes	71%	63%
Produced one or more qualitative or quantitative analysis of health inequities during the COVID-19 pandemic	Not included in round 1	Not included in round 2	No	No	65%	66%
Capacities for potential COVID-19 surge	<b>Round 1</b> (May-Sept 2020)	<b>Round 2</b> (Jan-March 2021)	<b>Round 3</b> (Nov-Dec 2021)	<b>Round 4</b> (Nov 2022-Jan 2023)	<b>Regional comparison</b> (Round 4) % of c	n Global comparison (Round 4) ountries responding yes
Current curge capacity assessed	Not included in round 1	Not included in round 2	Not included in round 3	No, but in process of completion	44%	42%
Priority health capacity strongthening areas	s for notential COVID-19 s	urgo (top 2)				
FIDILY HEALTI CAPACILY SUCHIGHTENING ALEAS		urge (top 5)			% of c	alintries responding ves
Multisectoral coordination, governance and	Not included in round 1	Not included in round 2	Not included in round 3	-	% of c	ountries responding yes 64%
	-		Not included in round 3 Not included in round 3	-		
Multisectoral coordination, governance and financing	Not included in round 1	Not included in round 2		- ✓	55%	64%
Multisectoral coordination, governance and financing Surveillance, laboratories and diagnostics	Not included in round 1 Not included in round 1	Not included in round 2 Not included in round 2	Not included in round 3	✓	<b>55% 74%</b>	64% 60%
<ul> <li>Multisectoral coordination, governance and financing</li> <li>Surveillance, laboratories and diagnostics</li> <li>Risk communication and community engagement</li> <li>Managing essential health services and systems</li> <li>Points of entry, international travel and transport,</li> </ul>	Not included in round 1 Not included in round 1 Not included in round 1	Not included in round 2 Not included in round 2 Not included in round 2	Not included in round 3 Not included in round 3	✓	55% 74% 61%	64% 60% 54%
Multisectoral coordination, governance and financing Surveillance, laboratories and diagnostics Risk communication and community engagement Managing essential health services and systems	Not included in round 1 Not included in round 1 Not included in round 1 Not included in round 1	Not included in round 2 Not included in round 2 Not included in round 2 Not included in round 2	Not included in round 3 Not included in round 3 Not included in round 3	✓	55% 74% 61% 18%	64% 60% 54% 33%
<ul> <li>financing</li> <li>Surveillance, laboratories and diagnostics</li> <li>Risk communication and community engagement</li> <li>Managing essential health services and systems</li> <li>Points of entry, international travel and transport, and mass gatherings</li> </ul>	Not included in round 1 Not included in round 1 Not included in round 1 Not included in round 1	Not included in round 2 Not included in round 2 Not included in round 2 Not included in round 2 Not included in round 2	Not included in round 3 Not included in round 3 Not included in round 3 Not included in round 3	<ul> <li>✓</li> <li>✓</li> <li>✓</li> </ul>	55% 74% 61% 18%	64% 60% 54% 33% 26%
<ul> <li>Multisectoral coordination, governance and financing</li> <li>Surveillance, laboratories and diagnostics</li> <li>Risk communication and community engagement</li> <li>Managing essential health services and systems</li> <li>Points of entry, international travel and transport, and mass gatherings</li> <li>Protection of health workforce</li> </ul>	Not included in round 1 Not included in round 1 Not included in round 1 Not included in round 1 Not included in round 1	Not included in round 2 Not included in round 2	Not included in round 3 Not included in round 3 Not included in round 3 Not included in round 3	<ul> <li>✓</li> <li>✓</li> <li>✓</li> </ul>	55%         74%         61%         18%         42%         24%	64% 60% 54% 33% 26% 27%
<ul> <li>Multisectoral coordination, governance and financing</li> <li>Surveillance, laboratories and diagnostics</li> <li>Risk communication and community engagement</li> <li>Managing essential health services and systems</li> <li>Points of entry, international travel and transport, and mass gatherings</li> <li>Protection of health workforce</li> <li>Infection prevention and control</li> </ul>	Not included in round 1 Not included in round 1	Not included in round 2 Not included in round 2	Not included in round 3 Not included in round 3 Not included in round 3 Not included in round 3 Not included in round 3		55%         74%         61%         18%         42%         24%         21%	64% 60% 54% 33% 26% 27% 17%

	<b>Round 1</b> (May-Sept 2020)	<b>Round 2</b> (Jan-March 2021)	<b>Round 3</b> (Nov-Dec 2021)	<b>Round 4</b> (Nov 2022-Jan 2023)	Regional comparison (Round 4)	Global comparison (Round 4)
	(May Sept 2020)			(1107 2022 5011 2025)		(Round T)
Capacities that were strengthened or institu 19 public health emergency or disaster	itionalized for the COVID	-19 pandemic that have be	een leveraged in response	for any other non-COVID-	% of country	ries responding yes
Not applicable/no other public health emergencies or disasters	Not included in round 1	Not included in round 2	Not included in round 3	-	8%	15%
Multisectoral coordination, governance and financing	Not included in round 1	Not included in round 2	Not included in round 3	$\checkmark$	86%	<b>76%</b>
Risk communication, community engagement and infodemic management	Not included in round 1	Not included in round 2	Not included in round 3	$\checkmark$	<b>94%</b>	83%
Surveillance, laboratories and diagnostics	Not included in round 1	Not included in round 2	Not included in round 3	$\checkmark$	<b>94%</b>	90%
Points of entry, international travel and transport, and mass gatherings	Not included in round 1	Not included in round 2	Not included in round 3	$\checkmark$	83%	<b>72%</b>
Protection of health workforce	Not included in round 1	Not included in round 2	Not included in round 3	-	71%	<b>69%</b>
Case management, clinical operations	Not included in round 1	Not included in round 2	Not included in round 3	-	77%	66%
Infection prevention and control	Not included in round 1	Not included in round 2	Not included in round 3	$\checkmark$	89%	<b>82%</b>
Operational support, logistics and supply chains	Not included in round 1	Not included in round 2	Not included in round 3	$\checkmark$	83%	78%
Managing essential health services and systems	Not included in round 1	Not included in round 2	Not included in round 3	$\checkmark$	74%	71%
Research and development	Not included in round 1	Not included in round 2	Not included in round 3	$\checkmark$	51%	<b>47%</b>
None	Not included in round 1	Not included in round 2	Not included in round 3	-	0%	0%
uture acute respiratory pandemic prepared	IIIESS	<b>Round 2</b> (Jan-March 2021)	<b>Round 3</b> (Nov-Dec 2021)	<b>Round 4</b> (Nov 2022-Jan 2023)	Regional comparison (Round 4) % of countr	<b>Global comparison</b> (Round 4) ries responding yes
There is a national multisectoral committee for future respiratory pathogen pandemic preparedness		Not included in round 2	Not included in round 3	Yes (or being established)	73%	74%
Country has respiratory pathogen preparedness plan		Not included in round 2	Not included in round 3	No, but planning to develop one	55%	68%
op three priority health capacity strengthening areas					% of country	ries responding yes
Multisectoral coordination, governance and financing		Not included in round 2	Not included in round 3	$\checkmark$	73%	66%
financing Risk communication and community		Not included in round 2	Not included in round 3	×	34%	35%
engagement Surveillance, laboratories and diagnostics		Not included in round 2	Not included in round 3	$\checkmark$	83%	73%
Points of entry, international travel and		Not included in round 2	Not included in round 3		32%	23%
transport, and mass gatherings Protection of health workforce		Not included in round 2	Not included in round 3	×	5%	<b>17</b> %
Case management, clinical operations, and						
infection prevention and control Operational support, logistics and supply		Not included in round 2	Not included in round 3	×	32%	24%
chains Managing essential health services and		Not included in round 2	Not included in round 3	×	15%	15%
systems		Not included in round 2	Not included in round 3	×	<b>5%</b>	17%
Planning for pandemic product deployment (vaccines, therapeutics and other devices)		Not included in round 2	Not included in round 3	×	5%	4%
Research and development The following ministries/agencies are engaged in		Not included in round 2	Not included in round 3	$\times$	15%	14%
יהב זטוטאוווץ וווווזנוובא מעבוונובא מוב בוועמעפע ווו						

The following ministries/agencies are engaged in future respiratory pathogen pandemic preparedness

#### % of countries responding yes

<b>COVID-19 diagnostic and testing</b>	Round 1 (May-Sept 2020)	Round 2 (Jan-March 2021)	<b>Round 3</b> (Nov-Dec 2021)	<b>Round 4</b> (Nov 2022-Jan 2023)	Regional compariso (Round 4)	n Global comparison (Round 4)
<b>Delivery of essential COVID-19 tools</b>						
Education		Not included in round 2	Not included in round 3	$\checkmark$	76%	61%
Information and communication		Not included in round 2	Not included in round 3	$\checkmark$	90%	71%
Public works and services		Not included in round 2	Not included in round 3	×	39%	39%
Labour, social welfare		Not included in round 2	Not included in round 3	$\checkmark$	<b>49%</b>	45%
Defense, security forces		Not included in round 2	Not included in round 3	$\checkmark$	78%	68%
Commerce, trade		Not included in round 2	Not included in round 3	×	46%	39%
Home affairs, interior affairs		Not included in round 2	Not included in round 3	$\checkmark$	63%	59%
Disaster risk management		Not included in round 2	Not included in round 3	$\checkmark$	85%	77%
Finance		Not included in round 2	Not included in round 3	$\checkmark$	83%	68%
National legislative body, office of head of state		Not included in round 2	Not included in round 3	×	71%	66%




Top three bottlenecks for potential scale up         %									
Lack of funding	Not included in round 1	Not included in round 2	$\checkmark$	$\checkmark$	64%		<b>68%</b>		
Health workforce challenges	Not included in round 1	Not included in round 2	-	$\checkmark$	58%		80%		
Shortages in laboratory supplies and equipment	Not included in round 1	Not included in round 2	-	-	58%		56%		
Lack of distribution capacity	Not included in round 1	Not included in round 2	$\checkmark$	-	17%		10%	-	
Lack of clear strategy, guidance or protocols	Not included in round 1	Not included in round 2	$\checkmark$	-	14%		13%		
Lack of data/information	Not included in round 1	Not included in round 2	-	$\checkmark$	8%		23%		
Demand-side challenges	Not included in round 1	Not included in round 2	-	-	19%		30%		
<b>Top three technical assistance or support interventions needed to address bottlenecks</b>									

Financial planning support

n round 2

 $\checkmark$ 

58%



**59%** 

Health worker recruitment, retention and training	Not included in round 1	Not included in round 2	-	$\checkmark$	56%	76%
Operational guidance and protocols for supply chain management	Not included in round 1	Not included in round 2	-	$\checkmark$	<b>19%</b>	22%
Surge procurement of COVID-19 laboratory supplies and equipment	Not included in round 1	Not included in round 2	$\checkmark$	-	47%	37%
Guidance on developing national policies, strategies, or plans for scale up	Not included in round 1	Not included in round 2	$\checkmark$	-	25%	26%
Rapid tools or guidance to assess and monitor gaps and health system absorption capacities	Not included in round 1	Not included in round 2	-	-	17%	33%
Risk communication and community engagement strategies	Not included in round 1	Not included in round 2	-	-	25%	27%
COVID-19 case management	<b>Round 1</b> (May-Sept 2020)	<b>Round 2</b> (Jan-March 2021)	<b>Round 3</b> (Nov-Dec 2021)	<b>Round 4</b> (Nov 2022-Jan 2023)	Regional comparison (Round 4)	Global comparison (Round 4)
COVID-19 case management Top three bottlenecks for potential scale up					(Round 4)	-
					(Round 4)	(Round 4)
Top three bottlenecks for potential scale up	(May-Sept 2020)	(Jan-March 2021)		(Nov 2022-Jan 2023)	(Round 4) % of countries	(Round 4)
<b>Top three bottlenecks for potential scale up</b> Lack of funding	(May-Sept 2020) Not included in round 1	(Jan-March 2021) Not included in round 2		(Nov 2022-Jan 2023) –	(Round 4) % of countries 54%	(Round 4) responding yes
Top three bottlenecks for potential scale up         Lack of funding         Health workforce challenges         Shortages in COVID-19 therapeutics and	(May-Sept 2020) Not included in round 1 Not included in round 1	(Jan-March 2021) Not included in round 2 Not included in round 2		(Nov 2022-Jan 2023) –	(Round 4) % of countries 54% 86%	(Round 4) s responding yes 57% 80%
Top three bottlenecks for potential scale up Lack of funding Health workforce challenges Shortages in COVID-19 therapeutics and equipment	(May-Sept 2020) Not included in round 1 Not included in round 1 Not included in round 1	(Jan-March 2021) Not included in round 2 Not included in round 2 Not included in round 2	(Nov-Dec 2021) ✓ ✓	(Nov 2022-Jan 2023) - √	(Round 4) % of countries 54% 86% 46%	(Round 4) s responding yes 57% 80% 39%

 $\checkmark$ 

Lack of data/information	Not included in round 1	Not included in round 2	-	$\checkmark$	16%	17%
Demand-side challenges	Not included in round 1	Not included in round 2	-	-	8%	14%

#### Top three technical assistance or support interventions needed to address bottlenecks

% of countries responding yes

Financial planning support	Not included in round 1	Not included in round 2	$\checkmark$	-	54%	60%
Health worker recruitment, retention and training	Not included in round 1	Not included in round 2	$\checkmark$	$\checkmark$	81%	80%
Operational guidance and protocols for supply chain management	Not included in round 1	Not included in round 2	-	-	22%	20%
Surge procurement of COVID-19 related therapeutics and equipment	Not included in round 1	Not included in round 2	$\checkmark$	_	35%	33%
Additional physical infrastructure	Not included in round 1	Not included in round 2	Not included in round 3	$\checkmark$	<b>41%</b>	33%
Guidance on developing national policies, strategies, or plans for scale up	Not included in round 1	Not included in round 2	-	-	27%	22%
Rapid tools or guidance to assess and monitor gaps and health system absorption capacities	Not included in round 1	Not included in round 2	-	$\checkmark$	<b>19%</b>	24%
Risk communication and community engagement strategies	Not included in round 1	Not included in round 2	_	-	14%	13%

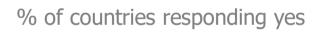
Delivery of essential COVID-19 tools (continued)											
PPE distribution and use	Round 1 (May-Sept 2020)	Round 2 (Jan-March 2021)	<b>Round 3</b> (Nov-Dec 2021)	<b>Round 4</b> (Nov 2022-Jan 2023)	Regional compar (Round 4)	ison Global comparis (Round 4)					
% of countries responding yes											
Lack of funding	Not included in round 1	Not included in round 2	$\checkmark$	$\checkmark$	67%	61%					
Health workforce challenges	Not included in round 1	Not included in round 2	-	_	33%	40%					
Shortages in PPE	Not included in round 1	Not included in round 2	$\checkmark$	$\checkmark$	64%	58%					
Lack of distribution capacity	Not included in round 1	Not included in round 2	-	_	42%	37%					
Lack of clear strategy, guidance or protocols	Not included in round 1	Not included in round 2	-	-	22%	24%					
Lack of data/information	Not included in round 1	Not included in round 2	$\checkmark$	$\checkmark$	<b>44%</b>	43%					

Top three technical assistance or support interventions needed to address bottlenecks

Financial planning support	Not included in round 1	Not included in round 2	-	-	61%	65%
Health worker training on appropriate use of PPE	Not included in round 1	Not included in round 2	-	-	47%	50%
Operational guidance and protocols for supply chain management	Not included in round 1	Not included in round 2	-	-	<b>42%</b>	<b>41%</b>
Surge procurement of PPE	Not included in round 1	Not included in round 2	$\checkmark$	$\checkmark$	50%	<b>46%</b>
Guidance on developing national policies, strategies, or plans for scale up	Not included in round 1	Not included in round 2	-	-	25%	23%
Rapid tools or guidance to assess and monitor gaps and health system absorption capacities	Not included in round 1	Not included in round 2	$\checkmark$	$\checkmark$	39%	43%
COVID-19 vaccination	Round 1 (May-Sept 2020)	Round 2 (Jan-March 2021)	<b>Round 3</b> (Nov-Dec 2021)	<b>Round 4</b> (Nov 2022-Jan 2023)	Regional comparison (Round 4)	Global compari (Round 4)
Top three bottlenecks for potential scale up					% of count	ries responding yes
Lack of funding	Not included in round 1	Not included in round 2	$\checkmark$	-	36%	37%
Health workforce challenges	Not included in round 1	Not included in round 2	$\checkmark$	$\checkmark$	50%	47%
Shortages in vaccines and equipment	Not included in round 1	Not included in round 2	-	-	17%	24%
Lack of distribution capacity	Not included in round 1	Not included in round 2	-	-	33%	23%
Lack of clear strategy, guidance or protocols	Not included in round 1	Not included in round 2	-	-	17%	11%

Lack of data/information	Not included in round 1	Not included in round 2	Not included in round 3	-	17%	11%
Demand-side challenges	Not included in round 1	Not included in round 2	$\checkmark$	-	72%	74%

#### Top three technical assistance or support interventions needed to address bottlenecks



**58%** 

Financial planning support	Not included in round 1	Not included in round 2	-	-	33%	37%	
Health worker recruitment, retention and training	Not included in round 1	Not included in round 2	$\checkmark$	$\checkmark$	53%	48%	
Operational guidance and protocols for supply chain management	Not included in round 1	Not included in round 2	-	-	36%	25%	
Procurement of vaccines	Not included in round 1	Not included in round 2	-	-	8%	21%	
Guidance on developing national policies, strategies, or plans for scale up	Not included in round 1	Not included in round 2	-	-	25%	19%	
Rapid tools or guidance to assess and monitor gaps and health system absorption capacities	Not included in round 1	Not included in round 2	$\checkmark$	-	25%	22%	
Integration of COVID-19 related services into routine health service delivery							
	Round 1 (May-Sept 2020)	Round 2 (Jan-March 2021)	<b>Round 3</b> (Nov-Dec 2021)	<b>Round 4</b> (Nov 2022-Jan 2023)	Regional comparison (Round 4)	Global comparison (Round 4)	
					% of countries responding yes		

						57
COVID-19 vaccination	Not included in round 1	Not included in round 2	Not included in round 3	Yes, integrated and budgeted	64%	73%
COVID-19 diagnosis	Not included in round 1	Not included in round 2	Not included in round 3	Yes, integrated and budgeted	64%	72%
COVID-19 case management	Not included in round 1	Not included in round 2	Not included in round 3	Yes, integrated and budgeted	73%	75%

covid in case management					
Post COVID-19 condition	Not included in round 1	Not included in round 2	Not included in round 3	Yes, integrated but not yet budgeted	43%

Priority needs and technical assistance requirements from WHO

Request

No request made

# In-depth profile: Sexual, reproductive, maternal, newborn, child and adolescent health

Mitigation strategies and recovery measures for sexual and reproductive health services

<b>Communication and information</b>	Round 1 (May-Sept 2020)	Round 2 (Jan-March 2021)	<b>Round 3</b> (Nov-Dec 2021)	<b>Round 4</b> (Nov 2022-Jan 2023)	Regional comparis (Round 4)	son Global comparison (Round 4)			
					% of countries us	sing strategy (with or without integration)			
Informing the community where, when and how to access SRH services	Not included in round 1	Not included in round 2	$\checkmark$	No response	<b>76%</b>	73%			
Providing information to public about accurate and up-to-date educational materials on COVID- 19 and SRH	Not included in round 1	Not included in round 2	$\checkmark$	No response	94%	80%			
Informing and alerting all service providers about the heightened risk of domestic violence	Not included in round 1	Not included in round 2	$\times$	No response	<b>76%</b>	68%			
% of countries using strategy (with or without integration)									
Increasing availability of contraceptive methods and condoms that do not require direct supervision of health workers	Not included in round 1	Not included in round 2	$\checkmark$	No response	<b>79%</b>	61%			

Supervision of fielden workers						
Enhancing identification and services for gender- based violence against women survivors	Not included in round 1	Not included in round 2	$\times$	No response	73%	<b>59%</b>

Alternative or adaptive measures

% of countries using strategy (with or without integration)

Relaxing requirements for prescriptions of SRH commodities	Not included in round 1	Not included in round 2	×	No response	42%	33%
Offering noninvasive medical methods for managing safe abortion	Not included in round 1	Not included in round 2	$\times$	No response	36%	28%
Waiving restrictions to accessing SRH services	Not included in round 1	Not included in round 2	$\times$	No response	30%	28%
Providing multi-month supplies of SRH commodities	Not included in round 1	Not included in round 2	$\times$	No response	88%	62%
Using hotlines and/or telemedicine to minimize facility visits and provider-client contacts	Not included in round 1	Not included in round 2	No response	No response	56%	56%
Adjusting forecasting for SRH commodities and supplies	Not included in round 1	Not included in round 2	$\checkmark$	No response	85%	<b>59%</b>
Reducing the cost of SRH services	Not included in round 1	Not included in round 2	×	No response	52%	39%
Implement task shifting/sharing for essential SRH services	Not included in round 1	Not included in round 2	×	No response	76%	45%

Mitigation strategies and recovery measures for maternal and newborn health services

#### **Communication and information**

% of countries using strategy (with or without integration)

Informing the community where, when and how to access MNH services	Not included in round 1	Not included in round 2	$\checkmark$	No response	88%		73%			
Promoting childbirth in health facilities irrespective of COVID-19	Not included in round 1	Not included in round 2	$\checkmark$	No response	94%		80%			
Informing families and caregivers on how to cope with stress and sustain a nurturing environment at home	Not included in round 1	Not included in round 2	$\checkmark$	No response	76%		71%			
Informing MNH CHWs on IPC measures	Not included in round 1	Not included in round 2	$\checkmark$	No response	<b>91%</b>		77%			
Access										
Scheduling of ANC visits in advance	Not included in round 1	Not included in round 2	$\checkmark$	No response	62%		66%			
Scheduling of PNC visits in advance	Not included in round 1	Not included in round 2	$\checkmark$	No response	56%		65%			
Modifying (temporarily) MNH referral system	Not included in round 1	Not included in round 2	×	No response	71%		<b>59%</b>			
Alternative or adaptive measures	Round 1 (May-Sept 2020)	Round 2 (Jan-March 2021)	<b>Round 3</b> (Nov-Dec 2021)	<b>Round 4</b> (Nov 2022-Jan 2023)		Regional comparison (Round 4)		parison d 4)		
					% of count	ries using strategy (	with or without integra	ation)		
Offering multi-month prescriptions, micronutrient supplements, etc. during ANC or PNC	Not included in round 1	Not included in round 2	×	No response	<b>62%</b>		56%			
Early discharge after normal delivery	Not included in round 1	Not included in round 2	No response	No response	59%		56%			
Continuity of labour companion	Not included in round 1	Not included in round 2	×	No response	<b>62%</b>		<b>49%</b>			
Enhanced maternal mental health screening and counselling in maternal health services	Not included in round 1	Not included in round 2	No response	No response	<b>47%</b>		42%			

### In-depth profile: Sexual, reproductive, maternal, newborn, child and adolescent health, continued

#### Mitigation strategies and recovery measures for child and adolescent health services

% of countries using strategy (with or without integration)

<b>Communication and information</b>	Round 1 (May-Sept 2020)	Round 2 (Jan-March 2021)	<b>Round 3</b> (Nov-Dec 2021)	<b>Round 4</b> (Nov 2022-Jan 2023)	Regional comparison (Round 4)	Global comparison (Round 4)
Informing the community where, when and how to access sick and well child services	Not included in round 1	Not included in round 2	$\checkmark$	No response	94%	85%
Enhancing information to caregivers on child care	Not included in round 1	Not included in round 2	$\checkmark$	No response	85%	76%
Providing information on how to manage stress and sustain nurturing care in households during COVID-19	Not included in round 1	Not included in round 2	$\checkmark$	No response	64%	64%
Informing adolescents where and how to access health services	Not included in round 1	Not included in round 2	$\checkmark$	No response	<b>79%</b>	68%
Informing adolescents where and how to get support and care in case of violence	Not included in round 1	Not included in round 2	$\checkmark$	No response	64%	<b>59%</b>
Informing health workers about the heightened risk to children and adolescents of violence, including sexual violence	Not included in round 1	Not included in round 2	×	No response	67%	64%
Access						
Enhancing provision of mental health and psychosocial support to caregivers of children and adolescents	Not included in round 1	Not included in round 2	$\times$	No response	45%	50%
Scheduling visits for child and/or adolescent services in advance	Not included in round 1	Not included in round 2	$\times$	No response	48%	<b>52%</b>
Enhance integrated outreach for delivery of vaccinations, growth monitoring, preventive and sick child services	Not included in round 1	Not included in round 2	$\checkmark$	No response	73%	64%
Offering multi-month prescriptions for children and adolescents with conditions that require chronic care	Not included in round 1	Not included in round 2	$\times$	No response	55%	<b>48%</b>
Alternative or adaptive measures						
Using digital platforms for counselling, screening and follow-up after illness on matters related to child health	Not included in round 1	Not included in round 2	×	No response	42%	<b>49%</b>
Establishing hotlines and/or telemedicine for individual counselling of adolescents	Not included in round 1	Not included in round 2	$\times$	No response	58%	<b>52%</b>
Engaging community groups and youth networks to extend the provision of health information and services to adolescents	Not included in round 1	Not included in round 2	$\checkmark$	No response	85%	64%

# In-depth profile: Nutrition services

#### Mitigation strategies and recovery measures for nutrition services

% of countries using strategy (with or without integration)

Alternative or adaptive measures	Round 1 (May-Sept 2020)	Round 2 (Jan-March 2021)	<b>Round 3</b> (Nov-Dec 2021)	<b>Round 4</b> (Nov 2022-Jan 2023)	Regional compariso (Round 4)	on Global comparison (Round 4)
Providing/prescribing nutrition drugs and supplies for multi-month	Not included in round 1	Not included in round 2		No response	50%	54%
Making use of alternative delivery channels for nutrition services	Not included in round 1	Not included in round 2	×	No response	74%	73%
Reducing the frequency of routine nutrition services, including screening for severe wasting	Not included in round 1	Not included in round 2	×	No response	<b>59%</b>	40%
Bundling nutrition services with other nutrition or health services	Not included in round 1	Not included in round 2	$\checkmark$	No response	65%	51%
Prioritizing key nutrition interventions	Not included in round 1	Not included in round 2	×	No response	53%	58%
Task shifting for essential nutrition services	Not included in round 1	Not included in round 2	×	No response	<b>59%</b>	46%
Postponing of some nutrition services	Not included in round 1	Not included in round 2	×	No response	35%	44%

### In-depth profile: Care for older people

Mitigation strategies and recovery measures for care for older people

#### % of countries using strategy (with or without integration)

<b>Communication and information</b>	Round 1 (May-Sept 2020)	<b>Round 2</b> (Jan-March 2021)	<b>Round 3</b> (Nov-Dec 2021)	<b>Round 4</b> (Nov 2022-Jan 2023)	Regional compa (Round 4)	-
Inform older people, their households and caregivers, regarding where, when and how to access health and LTC services	Not included in round 1	Not included in round 2	×	Used and integrated into routine service delivery	62%	70%
Inform older people, their households and caregivers on IPC measures	Not included in round 1	Not included in round 2	$\checkmark$	Not used	86%	86%
Inform older people, their households and caregivers on the importance of promoting physical and mental health	Not included in round 1	Not included in round 2	$\checkmark$	Used and integrated into routine service delivery	<b>72%</b>	80%
Inform older people, their households and their caregivers, on where and how to report and get help in the case of elder abuse	Not included in round 1	Not included in round 2	×	Used and integrated into routine service delivery	38%	46%
Inform health workers about the heightened risk of elder abuse	Not included in round 1	Not included in round 2	×	Used and integrated into routine service delivery	<b>41%</b>	46%
Ensure accessible information and different communication strategies for older people with impairments	Not included in round 1	Not included in round 2	×	Not used	34%	50%
Establish hotlines for older people and care givers to provide targeted information for older people	Not included in round 1	Not included in round 2	×	Not used	<b>41%</b>	<b>47%</b>
Provide accurate accessible information of COVID- 19 vaccines and access to COVID-19 vaccines	Not included in round 1	Not included in round 2	$\checkmark$	Used and integrated into routine service delivery	86%	88%

according to national vaccine policies	
--	--

#### Access

#### % of countries using strategy (with or without integration)

Use telemedicine and/or home outreach proactively to minimize health facility visits and schedule visits in advance	Not included in round 1	Not included in round 2	$\times$	Used and integrated into routine service delivery	<b>41%</b>	65%
Offer multi-month prescriptions for older adults who have underlying health conditions	Not included in round 1	Not included in round 2	×	Used and integrated into routine service delivery	<b>79%</b>	82%
Establish mechanisms for medication delivery for older adults who have underlying health conditions	Not included in round 1	Not included in round 2	×	Not used	34%	61%
Facilitate access to rehabilitation services	Not included in round 1	Not included in round 2	$\times$	Not used	24%	40%
Alternative or adaptive measures					% of countries using	g strategy (with or without integration)

Engaging community groups and networks to extend the provision of health information and services to older people	Not included in round 1	Not included in round 2	$\checkmark$	Used and integrated into routine service delivery	66%	63%	
Introduce (if doesn't exist) psychosocial support for older people, for those socially isolated and with grief and loss	Not included in round 1	Not included in round 2	$\times$	Not used	<b>48%</b>	<b>56%</b>	
For older people who are care dependent, develop an alternative plan in case the primary caregiver is unavailable, and identify an alternative caregiver and/or alternative facility	Not included in round 1	Not included in round 2	×	Not used	28%	37%	
Provide education and training for caregivers at home and long-term care facilities on IPC measures and how to continue providing care safely	Not included in round 1	Not included in round 2	×	Used and integrated into routine service delivery	<b>48%</b>	57%	
Establish and enhance the mechanism for							

relieving the burden on caregivers, including providing psychological support using digital platforms and respite care	Not included in round 1	Not included in round 2	×	Not used	28%	41%	

### In-depth profile: Immunization

During the previous 6 months, which of the following routine immunization services have been disrupted due to COVID-19 vaccination?

Facility-based immunization services for:	Round 2 (Jan-March 2021)	<b>Round 3</b> (Nov-Dec 2021)	<b>Round 4</b> (Nov 2022-Jan 2023)	Regional comparison (Round 4)	Global comparison (Round 4)
				% of countri	es responding yes
Infants/young children	No response	Νο	Yes	<b>24%</b>	14%
School-aged children and adolescents	No response	Νο	Yes	<b>15%</b>	<b>11%</b>
Pregnant women	No response	Νο	Yes	<b>24%</b>	<b>11%</b>
Adults	No response	Νο	Not applicable	<b>12%</b>	8%
Routine outreach immunization services	No response	Νο	Yes	36%	21%

During the previous 6 months, which of the following routine immunization services have been *improved* due to COVID-19 vaccination?

Facility-based immunization services for:	Round 2 (Jan-March 2021)	<b>Round 3</b> (Nov-Dec 2021)	<b>Round 4</b> (Nov 2022-Jan 2023)	Regional comparison (Round 4)	Global comparison (Round 4)
				% of countries	responding yes
Infants/young children	Not included in round 2	Not included in round 3	Νο	28%	24%
School-aged children and adolescents	Not included in round 2	Not included in round 3	No	<b>16%</b>	<b>19%</b>
Pregnant women	Not included in round 2	Not included in round 3	Νο	28%	25%
Adults	Not included in round 2	Not included in round 3	Not applicable	<b>17%</b>	24%
Routine outreach immunization services	Not included in round 2	Not included in round 3	Νο	31%	31%

Has the increased demand for vaccination resources had a negative impact on routine immunization services?

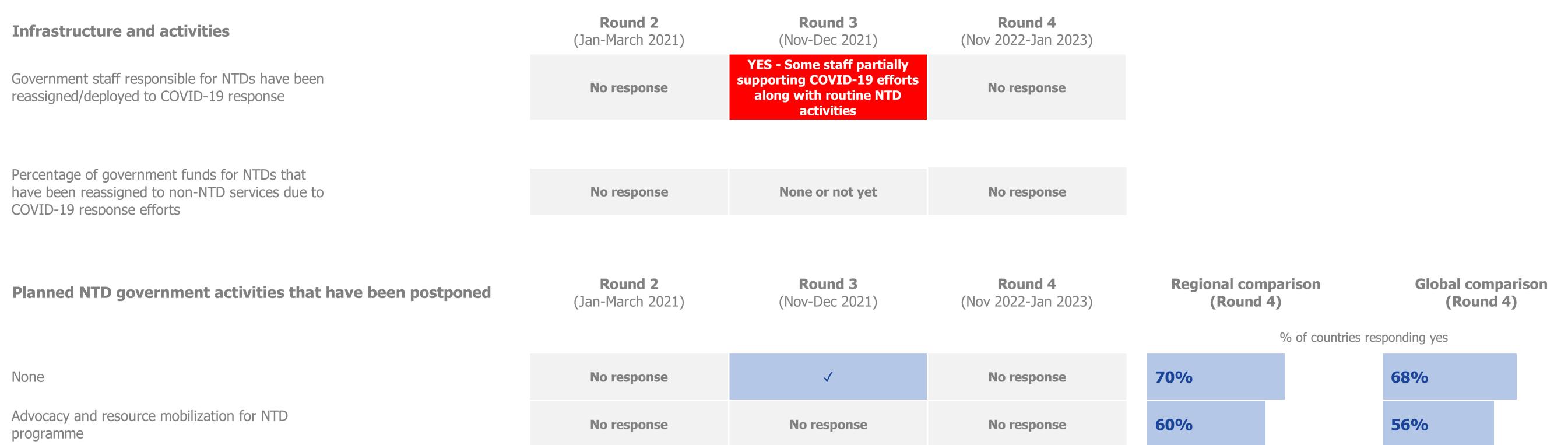
	Round 2 (Jan-March 2021)	<b>Round 3</b> (Nov-Dec 2021)	<b>Round 4</b> (Nov 2022-Jan 2023)	Regional compa (Round 4)	-
					% of countries responding yes
Human resources	No response	Yes	Yes	<b>89%</b>	87%
Needles or syringes	No response	Νο	Yes	33%	<b>20%</b>
Safety boxed to dispose used syringes/needles	No response	Νο	No	33%	<b>20%</b>
Cold chain equipment	No response	Νο	Yes	<b>63%</b>	48%
Final disposal of injection wastage	No response	Νο	Νο	<b>52%</b>	<b>42%</b>
	<b>Roun</b> (Nov-Dec			<b>und 4</b> 2-Jan 2023)	
Disruption to demand for routine immunization services as a results of COVID-19 and associated epidemic prevention measures:	No disruptions: demand for imm the pan		-	nunization continues as ndemic	before the

Has the country been able to measure the result of catch-up activities?

Not included in round 3

Yes, we are able to have an estimate of overall routine vaccination coverage by birth cohort

### In-depth profile: Neglected tropical diseases



Training and capacity-building activities (in-person or virtual) related to NTDs	No response	No response	No response	80%	63%
Integrated vector management	No response	No response	No response	30%	<b>16%</b>
Specific vector control activity delalyed:					
Animal health/control of zoonotic NTDs	No response	No response	No response	20%	22%
Monitoring, evaluation and research	No response	No response	No response	30%	50%
Information reporting on NTDs	No response	No response	No response	30%	38%
Current impact of COVID-19 on the following:	Round 2	Round 3	Round 4	Regional comparison	Global comparison
current impact of COVID-19 on the following.	(Jan-March 2021)	(Nov-Dec 2021)	(Nov 2022-Jan 2023)	(Round 4)	(Round 4)
current impact of covid-19 on the following.	(Jan-March 2021)	(Nov-Dec 2021)	(Nov 2022-Jan 2023)		es responding yes
People affected by NTDs	(Jan-March 2021) <b>No response</b>	(Nov-Dec 2021) <b>No response</b>	(Nov 2022-Jan 2023) No response		
				% of countrie	es responding yes
People affected by NTDs	No response	No response	No response	% of countrie	es responding yes
People affected by NTDs Mortality related to NTDs	No response No response	No response No response	No response No response	23% 9%	es responding yes 16% 11%
People affected by NTDs Mortality related to NTDs Funding for related NTD activities	No response No response No response	No response No response No response	No response No response No response	% of countrie 23% 9% 55%	es responding yes 16% 11% 36%
People affected by NTDs Mortality related to NTDs Funding for related NTD activities Visibility of population at risks for NTDs	No response No response No response	No response No response No response No response	No response No response No response	% of countrie 23% 9% 55% 38%	es responding yes 16% 11% 36% 22%

Stockout of NTD medicines and diagnostics	No response	No response	No response	21%	11%	

## In-depth profile: Neglected tropical diseases (continued)

Surveys/population screening/surveillance for active case finding		No response	No response	No response	90%	59%
Specific survey delayed:	bur	Not included in round 2	Not included in round 3	No response	33%	17%
	cha	Not included in round 2	Not included in round 3	No response	0%	11%
	chi	Not included in round 2	Not included in round 3	No response	11%	11%
	chr	Not included in round 2	Not included in round 3	No response	0%	0%
	lei	Not included in round 2	Not included in round 3	No response	0%	<b>16%</b>
	den	Not included in round 2	Not included in round 3	No response	0%	<b>16%</b>
	dra	Not included in round 2	Not included in round 3	No response	56%	33%
	ech	Not included in round 2	Not included in round 3	No response	0%	0%
	foo	Not included in round 2	Not included in round 3	No response	11%	6%
	hag	Not included in round 2	Not included in round 3	No response	0%	0%
	har	Not included in round 2	Not included in round 3	No response	0%	0%
	lep	Not included in round 2	Not included in round 3	No response	11%	16%
	fil	Not included in round 2	Not included in round 3	No response	67%	56%
	тус	Not included in round 2	Not included in round 3	No response	11%	6%
	onc	Not included in round 2	Not included in round 3	No response	44%	28%
	rab	Not included in round 2	Not included in round 3	No response	11%	11%
	sca	Not included in round 2	Not included in round 3	No response	0%	6%
	sch	Not included in round 2	Not included in round 3	No response	33%	39%
	sth	Not included in round 2	Not included in round 3	No response	33%	28%
	sna	Not included in round 2	Not included in round 3	No response	0%	0%
	tae	Not included in round 2	Not included in round 3	No response	11%	11%
	tra	Not included in round 2	Not included in round 3	No response	44%	32%
	lev	Not included in round 2	Not included in round 3	No response	0%	0%

	yaw	Not included in round 2	Not included in round 3	No response	11%	17%
Are there any technical guidance or tools that you would suggest WHO to develop related to NTDs		No response				
during COVID-19 outbreak?		No response				

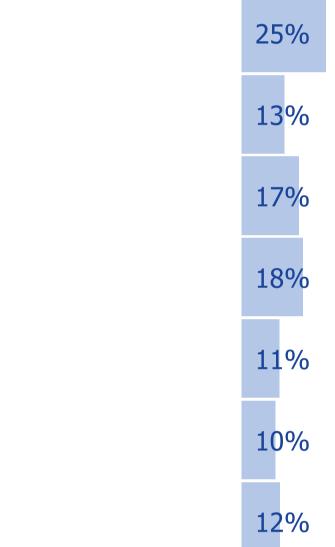
#### In-depth profile: Noncommunicable diseases Round 2 Round 3 Round 4 **Infrastructure and activities** (Jan-March 2021) (Nov 2022-Jan 2023) (Nov-Dec 2021) Government staff responsible for NCDs have been No response No response No response reassigned/deployed to COVID-19 response Percentage of government funds for NTDs that have been reassigned to non-NTD services due to No response No response No response COVID-19 response efforts Round 2 Round 3 Round 4 **Regional comparison Global comparison Policies and plans** (Round 4) (Jan-March 2021) (Nov-Dec 2021) (Nov 2022-Jan 2023) (Round 4) % of countries responding yes Additional funding currently being allocated for **19%** NCDs in the government budget for the COVID-19 10% No response No response No response response Planned NCD government activities that have been postponed % of countries responding yes

None	No response	No response	No response	61%	63%
Implementation of NCD Surveys	No response	No response	No response	62%	58%
Public screening programs for NCDs	No response	No response	No response	38%	47%
WHO HEARTS technical package	No response	No response	No response	31%	28%
Mass communication campaigns	No response	No response	No response	38%	38%
Rehabilitation packages for NCD	No response	No response	No response	23%	16%

Current impact of COVID-19 on the following

33% Funding for NCD risk factors activities No response No response No response Funding for NCD healthcare activities 14% No response No response No response Funding for NCD surveillance No response 29% No response No response Prioritization of NCD risk factors activities by 16% No response No response No response health authorities Prioritization of NCD healthcare activities by 13% No response No response No response health authorities Prioritization of NCD surveillance / information No response No response 10% No response system

% of countries responding yes



Stock out of NCD medicines	esponse	No response	No response	20%	12%
Stock out of NCD technologies	esponse	No response	No response	15%	9%
What are your country's plans to re-initiate any suspended NCD services?	esponse	No response	No response		
Are there any technical guidance or tools that you would suggest WHO to develop related to NCDs during COVID-19 outbreak?	esponse	No response	No response		

### In-depth profile: Mental, neurological, and substance use disorders

Policies and plans	<b>Round 2</b> (Jan-March 2021)	<b>Round 3</b> (Nov-Dec 2021)	<b>Round 4</b> (Nov 2022-Jan 2023)	Regional comparisor (Round 4)	n Global comparison (Round 4)
				% of c	countries responding yes
Mental health and psychosocial support response part of national COVID-19 response plan	No response	No response	No response	83%	88%
Funded?	No response	No response	No response		
Mental health and psychosocial support response part of national COVID-19 recovery plan?	No response	No response	No response	74%	73%
Funded?	Not included in round 2	Not included in round 3	No response		
Following activities have been implemented as part of the current mental health and psychosocial support (MHPSS) response plan for COVID-19 % of countries responding yes					
Orient responders to mental health and psychosocial aspects of COVID-19	No response	×	No response	87%	83%

No response

Ensure inter-sectoral referral pathways are established and contextualized to the situation of limited physical distancing

**61%** 55%  $\times$ No response

Distribute timely and accessible information on general and MHPSS services, coping strategies and updates

Provide MHPSS to people in COVID treatment centers, isolation and quarantine

Protect the mental health and well-being of all responders ensuring that they can access mental health and psychosocial care.

Provide care and address the basic needs and mental health care needs of people with existing MNS conditions induced or exacerbated by COVID-19

Address the specific mental health and neurological needs of older adults, people with disabilities and other vulnerable persons

Targeted Risk communication strategies/ campaigns to address social stigma

Establish opportunities for the bereaved to mourn even from a distance.

Integrate response activities into existing services

Ensure that risk of infection for people with mental neurological and substance use disorders in mental health hospitals and long-term care facilities are minimized

Integrate mental health and psychosocial

No response	$\checkmark$	No response	<b>70%</b>	77	%	
No response	$\checkmark$	No response	83%	76	5%	
No response	$\times$	No response	<b>91%</b>	81	L <b>%</b>	
No response	$\checkmark$	No response	65%	65	5%	
No response	$\times$	No response	43%	48	8%	
No response	$\checkmark$	No response	70%	61	L%	
No response	$\checkmark$	No response	48%	40	)%	
No response	$\checkmark$	No response	<b>78%</b>	73	\$%	
No response	×	No response	<b>65%</b>	56	5%	

support preparedness in national emergency response plans	Not included in round 2	Not included in round 3	No response	<b>78%</b>	<b>63%</b>	
Review of national mental health policies or plans to include preparedness and response to public health emergencies	Not included in round 2	Not included in round 3	No response	61%	54%	

# In-depth profile: Mental, neurological, and substance use disorders (continued)

In acpen promer riental, neurological, and substance ac		-	Dound 4	Regional comparison	Clobal comparison
	Round 2 (Jan-March 2021)	<b>Round 3</b> (Nov-Dec 2021)	<b>Round 4</b> (Nov 2022-Jan 2023)	Regional comparison (Round 4)	Global comparison (Round 4)
Have a functioning multisectoral mental health and psychosocial coordination platform	No response	×	No response	% of countries 1	54%
Following Ministries and bodies are part of the coordination platform					
Ministry of Health	No response	No response	No response	100%	100%
Ministry of Social/Family Affairs	No response	No response	No response	77%	82%
Ministry of Education	No response	No response	No response	85%	82%
Ministry of Labour	No response	No response	No response	<b>15%</b>	38%
Ministry of Finance	No response	No response	No response	15%	28%
Ministry of Foreign Affairs	No response	No response	No response	<b>23%</b>	<b>18%</b>
United Nations Agencies Governmental entity responsible for	No response	No response	No response	54%	57%
substance use	No response	No response	No response	38%	<b>55%</b>
Non-governmental Organizations Service users' representatives	No response No response	No response No response	No response No response	92% 46%	86% 41%
	•	-	-		
National professional associations/societies	No response	No response	No response	54%	<b>67%</b>
National disaster management authority	No response	No response	No response	23%	42%
COVID-19 response plan includes provisions for services and supports for people with post-COVID condition, especially mental and neurological sequelae of post-COVID condition	No response	No response	No response		
COVID-19 recovery plan includes provisions for services and supports for people with post-COVID condition, especially mental and neurological sequelae of post-COVID condition	No response	No response	No recovery		
	Round 2 (Jan-March 2021)	<b>Round 3</b> (Nov-Dec 2021)	<b>Round 4</b> (Nov 2022-Jan 2023)	Regional comparison (Round 4)	Global comparison (Round 4)
People with post COVID MNS conditions managed in the following settings:				% of countries	responding yes
No services yet					
established	Not included in round 2	Not included in round 3	No response	15%	4%
Specialist mental health facilities	Not included in round 2	Not included in round 3	No response	100%	82%
Specialist neurologist facilities	Not included in round 2	Not included in round 3	No response	36%	36%
Specialist internal medicine facilities	Not included in round 2	Not included in round 3	No response	36%	24%
Specialist infectious diseases facilities	Not included in round 2	Not included in round 3	No response	18%	13%
General outpatient facilities	Not included in round 2	Not included in round 3	No response	82%	<b>76%</b>
Increase in service use/demand for post-COVID mental health assessments	Not included in round 2	Not included in round 3	No demand		
	Round 2 (Jan-March 2021)	<b>Round 3</b> (Nov-Dec 2021)	<b>Round 4</b> (Nov 2022-Jan 2023)	Regional comparison (Round 4)	Global comparison (Round 4)
Government policies/directives designating access to essential services for mental, neurological and substance use (MNS) disorders				% of countries	responding yes
Mental health services at stand-alone psychiatric hospitals	No response	No response	No response	<b>4%</b>	2%
Specialized MNS services at general hospitals	No response	No response	No response	4%	1%
Specialized neurology services at health facilities	No response	No response	No response	<b>4%</b>	1%
Specialized services for substance use disorders at health facilities	No response	No response	No response	5%	3%
Community-based services for MNS disorders including in primary care facilities	No response	No response	No response	13%	5%
Surveillance					

Collecting or collating data on mental, neurological and substance use disorders or

No response No No response
----------------------------

Key informants			
Round 4 survey sections	Key informant	Key informant position	Key informant organisation
Continuity of essential health services module	Baraka Nzobo	Head essential Health Service	Ministry of Health
Sexual, reproductive, maternal, newborn, child and adolescent health			
Nutrition			
Immunization	Dr William Mwengee	IVD Team Lead	World Health organization
Human immunodeficiency virus and hepatitis	Dr. Anath Rwebembera	Program Manager	Ministry of Health - NACP
Tuberculosis	Allan N. Tarimo	Head care and prevention unit	MoH - NTLP
Malaria	DR. SAMWEL L. NHIGA	AG. PROGRAM MANAGER	NATIONAL MALARIA CONTROL PROGRAMME
Neglected tropical diseases			
Noncommunicable diseases			
Mental health, neurology and substance use disorders		ACTING, ASSISTANT	
Care for older people	DR MSAFIRI NI KABI II WA	DIRECTOR REHABILITATION	ΜΙΝΙΚΤΡΥ ΟΕ ΗΕΔΙ ΤΗ

Future acute respiratory pandemic preparedness       VIDA MMBAGA         Future acute respiratory pandemic preparedness       VIDA MMBAGA         Person       MoH	Care for older people	DR MSAFIRI N. KABULWA	DIRECTOR REHABILITATION,	MINISTRY OF HEALTH
	Future acute respiratory pandemic preparedness	VIDA MMBAGA	Respiratory Surveillance Focal	MoH